
# 621H



Wheel Tractor-Scraper



_		•		
 – n	n	П	n	ο

Engine Tractor Cat® C13 ACERT™ 304 kW 407 hp Max. Power

#### **Scraper Bowl**

Heaped Capacity	18.3 m <sup>3</sup>	24 yd <sup>3</sup>
Rated Load	26 127 kg	57,600 lb

#### **621H Features**

#### **Economical Hauling System**

The wheel tractor-scraper, with its ability to load quickly, haul at high speeds and dump on the go, has the potential to be the most profitable hauling system on the job site. This efficiency can result in fewer machines on the job, reduced operating costs and jobs delivered in a shorter period of time.

#### **Power Train**

Caterpillar designed and manufactured power train components deliver the power necessary for fast loading and quick hauls.

#### **Operator Station**

Single joystick control of implements, adjustable arm rests, seat, steering column and room to maneuver all reduce fatigue and increase operator comfort and productivity throughout the shift.

#### **Cushion Hitch**

The cushion hitch is a Caterpillar proven system for protecting components of the hitch and improving ride quality, dampening loads that might otherwise be carried through the frame to the operator. Cushion hitch offers operators a more comfortable haul portion of the work cycle.

#### **Durability**

Cat wheel tractor-scrapers have a history of robust structural design, tested and validated to last in the most rugged loading and hauling conditions.

#### **Contents**

Operator's Station	3
Operator Comfort	4
Power Train – Engine	5
Power Train – Transmission	6
Structures	7
Scraper Bowl	8
Loading Options	9
Integrated Technologies	10
Complete Customer Support	11
Safety	12
621H Wheel Tractor-Scraper Specifications	13
621H Standard Equipment	18
621H Optional Equipment	19



Quick loading, high travel speeds and the ability to load and dump on the run yield fast cycle times, allowing Cat Wheel Tractor-Scrapers to consistently deliver high productivity at the lowest cost per ton.



# **Operator's Station**

Ergonomically designed for all-day comfort, control and productivity.

#### **Ergonomic Layout**

The all new H Series operator station is ergonomically designed for total machine control in a comfortable, productive and safe environment. All controls, levers, switches and gauges are positioned to maximize productivity and facilitate a reduction in operator fatigue.

#### **Viewing Area**

Designed for excellent all-around visibility and clear sight lines to the job site, the large viewing area offers exceptional visibility to the front of the machine as well as to the cutting edge. The air conditioning unit has been relocated to beneath the cab, allowing the operator enhanced visibility.

- 1) Angled Steering Wheel for enhanced comfort while loading. 2) Lunchbox Storage Platform with Strap. 3) Sequence Assist, Load Assist, and Cat® Grade Control Controls (optional). 4) Work Area Vision
- System (WAVS) (optional). 5) Cat Messenger Display. 6) Implement Control Lever. 7) Cat Grade Control Display (optional). 8) Transmission Controls. 9) Cat Comfort Seat. 10) Coat Hook.
- 11) Dome Courtesy Light. 12) Rearview Mirror. 13) Radio-Ready. 14) Heating and Air Conditioning.

## **Operator Comfort**

High productivity from a comfortable, confident operator.







#### **Spacious Cab**

With a 21% larger cab, H Series scrapers offer a comfortable working space. The larger cab and wider door make getting in and out of the cab easier. The increased glass area enhances visibility around the machine.

#### **Steering Column**

The steering column and pedals have been relocated for more comfortable operation when the seat is angled during machine operation. The telescopic and tilt adjustable steering column maintains a comfortable driving position regardless of operator size.

#### **Standard Comfort Features**

The H Series cab is equipped with features designed to maintain operator comfort. Standard comfort features include: coat hook, lunchbox storage platform with strap, air conditioning, heat, and radio-ready.

#### **Seat Options**

H Series scrapers use the Cat Comfort Seat with additional travel to allow the operator to position themselves for optimal comfort and productivity. The seat rotates up to 30 degrees to the right for a more comfortable position during loading and 30 degrees to the left to make getting in and out of the cab easier.

For unparalleled ride comfort, H Series scrapers are equipped with the Cat Advanced Ride Management (ARM) seat suspension which uses an active suspension to dampen vibration and minimize end-of-stroke shock loads to the operator.

#### **Integrated Technologies**

The optional Sequence Assist, Load Assist, and Cat Grade Control automate many repetitive operator tasks.

#### **T-Handle Implement Control Lever**

The redesigned control lever puts all of the scraper functions in the palm of the operator's hand. The low-effort lever and convenient push-button and thumb wheel controls are ergonomically placed for minimum arm movement.



## **Power Train – Engine**

The Cat® C13 ACERT™ engine are built for power, reliability and efficiency.

#### **ACERT Technology**

The Cat® C13 ACERT™ engine continues the evolutionary, incremental improvements that provide breakthrough engine technology built on systems and components developed by Caterpillar with proven reliability. The engine is available with either U.S. EPA Tier 3/EU Stage IIIA equivalent emission configurations or U.S. EPA Tier 4 Interim/EU Stage IIIB certified emission configurations to meet the needs of contractors around the world.

#### **Emissions**

Machines equipped with engines meeting U.S. EPA Tier 4 Interim/EU Stage IIIB emission standards are equipped with a Cat Clean Emission Module to deliver the performance and efficiency that customers demand while meeting emission requirements. Machines equipped with the U.S. EPA Tier 3/EU Stage IIIA equivalent engines are equipped with a muffler in place of the Cat Clean Emission Module.

#### **Cat Clean Emission Module (CEM)**

CEM is an exhaust aftertreatment package consisting of a diesel particulate filter, and control systems. The CEM reduces particulate emissions using passive and active regeneration during normal engine operation.

#### Cat NO<sub>X</sub> Reduction System (NRS)

The Cat  $NO_X$  Reduction System (NRS) captures and cools a small quantity of exhaust gas, then routes it into the combustion chamber where it drives down combustion temperatures and reduces  $NO_X$  emissions.

#### **Diesel Particulate Filter Regeneration**

Regeneration is the removal of soot from the Diesel Particulate Filter (DPF). The Aftertreatment Regeneration Device (ARD) is used to regenerate the DPF. The DPF traps both particulates and ash, the ash is removed at regular service intervals.

## **Power Train – Transmission**

More power to the ground for greater productivity.



#### **Electronic Transmission**

The Cat eight-speed forward one-speed reverse Electronic Clutch Pressure Controlled (ECPC) transmission features enhanced shift control logic with anti-hunt shift strategy for speed continuity, and to ensure constant shift times.

- Tractor gears 1-2 converter drive for increased torque, gears 3-8 – direct-drive for drive train efficiency.
   Scraper gears use converter drive for more torque in the cut.
- Transmission Hold maintains converter drive for maximum rimpull or holds current gear for best control.
- Programmable Top Gear manually sets top gear available (3rd-8th) to match conditions or speed.
- Neutral Coast Inhibitor prevents transmission shifts into neutral while moving.

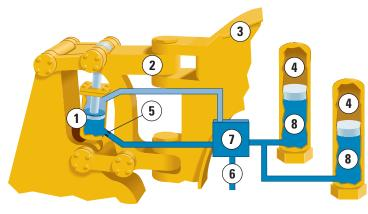
#### **Smooth Transmission Gear Shifting**

The 621H features ECPC Shift Torque Management (STM), with improved Shift Control Logic (SCL) and Part Throttle Shifting (PTS). These features allow smoother shifting and greater acceleration on grades while torque is maintained through the shift changes. SCL also provides automatic shift selection that is more specific to the desired machine operation, and downshifts when needed for maximum acceleration when increased throttle is applied. PTS allows shifting at lower speeds during part throttle operation, resulting in improved part throttle fuel economy, quieter machine operation, and better maneuvering in reduced speed operating conditions.

#### **Brake Performance**

The 621H uses hydraulically-actuated wet disc brakes for exceptional brake performance. The standard Cat Engine Brake reduces brake wear and enhances machine control.





## **Structures**

Superior design and construction delivers long term durability.

#### **Cushion Hitch**

Electronically actuated with parallelogram-type linkage for exceptional strength, with two nitrogen accumulators (4) using free-floating pistons (8) to deliver a smooth ride for enhanced operator comfort and machine durability.

- controlled oil flow (6) dampens rebound oscillation
- leveling valve (7) applies pressure via an orifice (5) to automatically center the piston in load cylinder (1)
- steel castings are used to eliminate many welded joints and increase strength
- double-kingbolt design (2, 3) withstands high external forces, simplifies installation and removal

#### **Lockout Switch**

An operator-selectable lockout switch, located on the joystick, locks the cushion hitch down for improved control of the cutting edge during loading and dumping.

#### **Nitrogen Accumulator**

Vertically mounted hydraulic cylinder transfers road shocks to nitrogen accumulators. Nitrogen accumulator absorbs and dampens road shocks, thus preventing the loads from being transmitted to the hitch components or to the operator.

#### **Non-Metallic Fenders and Fuel Tank**

The new fuel tank is made of recyclable roto-milled polyethylene and keeps the fuel cleaner with controlled filtration and cleanout access ports. The new capacity of the new fuel tank has been increased, providing operators with 10 plus hour shifts depending on engine load factors.

The new tractor fenders are made of the same highly durable, roto-milled polyethylene. The non-metallic fenders prevent material buildup when operating in sticky materials.

# **Scraper Bowl**

Caterpillar designed and built for rugged performance and reliability.

#### **Redesigned Bowl**

The 621H uses a new bowl design than enhances productivity through a 9% increase in bowl capacity over previous models. The low profile design offers low resistance to incoming materials, while cellular constructions adds strength and dent resistance to the bowl sides and floor.

#### **Hydraulic Lines Protection**

Hydraulic lines durability is increased by routing them through the bowl sidewalls where they are protected from damage on the job site.

#### **Ejection System**

The powerful ejection system provides constant spreading control while minimizing carryback material. An overflow guard on the ejector helps retain material and keep it from spilling over onto the rear of the scraper.

#### **Cutting Edges and Cat Ground Engaging Tools (GET)**

A variety of Ground Engaging Tools (G.E.T.) options are available to optimize the machine for different material types and loading conditions. GET options include standard, serrated, and abrasion resistant material (ARM). Most are reversible to provide long life and reduced operating costs.





# **Loading Options**

Flexible loading options to adapt to changing job site conditions.

#### **Push-Loading**

To achieve maximum productivity, the 621H should be push-loaded with a D8- or D9-size Track-Type Tractor.

#### **Push-Pull**

The push-pull arrangement is recommended for applications that require a large amount of material to be moved very quickly at low cost per bank cubic meter (bank cubic yard). The push-pull arrangement concentrates the combined power of two machines onto one cutting edge. Push-pull scrapers work in pairs where the lead scraper is pushed through the cut by the trailing scraper. When the lead scraper is fully loaded, the trailing scraper lowers its bowl and is pulled through the cut by the lead scraper. The result is a self-loading system.

The push-pull arrangement features a hydraulically-actuated bail and cushioned plate, which are bolted to the front of the tractor, and a hook that is attached to the rear of the scraper. Working together, push-pull scrapers can provide the lowest cost per meter (yard) for many applications.

As a single-engine machine, the 621H push-pull arrangement is recommended for easy loading application with well maintained haul roads and grades of +5% or less.

## **Integrated Technologies**

Technology options to improve operator comfort and increase productivity.







#### **Sequence Assist**

Sequence Assist uses integrated software and position-sensing cylinders to automate many of the tasks an operator performs when loading, hauling and dumping. The operator simply sets preferences for bowl and apron height and subsequently pushes a button to ready the machine for loading, then hauling, then dumping, and then the return to cut. The system automatically sets the cushion hitch, bowl height, apron, and ejector. Sequence Assist comes with a convenient load counter for tracking material moved.

With Sequence Assist, up to 14 individual implement and machine commands are replaced by four touches of a button, allowing the operator additional time to prepare for the loading cycle and observation of the job site.

#### **Load Assist**

Load Assist builds on Sequence Assist by loading the bowl with the push of a button. As the machine enters the cut, the operator can activate Load Assist so the system takes over control of the cutting edge height, limiting tire spin based on integrated sensors and GPS technology to ensure consistent and full bowl loads. The operator is responsible only for the throttle, steering, and operating the apron. Load Assist helps make inexperienced operators productive very quickly.

#### **Cat Grade Control**

Cat Grade Control is an automatic system that helps you control costs by moving the maximum amount of material with the prime earthmover which often provides the lowest cost per unit of material moved. Using satellite positioning technology, the automatic system ensures cut protection by limiting how deep the scraper will dig. The optional system is available from the factory and fully integrated into the machine and works seamlessly with Sequence Assist and Load Assist.

Additional benefits of Cat Grade Control include putting the site plan in front of the operator for increased efficiency and elimination of rework and using the scraper for site mapping.

#### Work Area Vision System (WAVS)

Cameras on the machine provide views of the cutting edge, right side and rear. The system enhances safety and provides a new way to see the cutting edge during loading and to see to the rear of the machine when performing push-load or push-pull work with another scraper.



# **Complete Customer Support**

Cat® dealer services help you operate longer with lower costs.

#### **Selection**

Make comparisons of the machines you are considering before you buy. Your Cat® dealer can help.

#### **Purchase**

Consider the resale value, compare productivity and day-to-day operating costs and fuel consumption.

#### Oneration

For the best operating techniques to increase productivity and your profit, turn to your Cat dealer for the latest training literature and trained staff.

#### **Maintenance**

Repair option programs guarantee the cost of repairs up front. Diagnostic programs such as S·O·S<sup>SM</sup> and Technical Analysis help you avoid unscheduled repairs.

#### Replacement

Repair or rebuild? Your Cat dealer can help you evaluate the costs so you can make the right choice.

#### **Product Support**

Your local Cat dealership will be with you every step of the way with its unsurpassed worldwide parts support, trained technicians and customer support agreements.

#### cat.com

For more complete information on Cat products, dealer services and industry solutions, visit us on the web at www.cat.com



# Safety

Safety is an integral part of all machine and system designs.

#### **Powered Access Ladder**

A new powered access system option significantly reduces the effort required to climb into the cab. The system is a solid, stable angled ladder that folds out from underneath the cab. It is activated from a keypad located behind a service door at ground level. Controls are also located in the cab on a keypad.

The ladder provides a rigid and angled base of support for easier climbing and descent. For added safety, the steps are illuminated by LED lights.

An actuator under the cab operates the step. When not in use, the ladder retracts under the cab. An audible alarm sounds if the machine moves while the ladder is down. If power fails on the machine, the operator can raise or lower the steps manually using a lever inside the cab or outside next to the ladder's top step.

#### **Access and Egress**

Handrails and grab irons are provided for safe and secure entrance and exit of the cab as well as for performing daily maintenance.

#### Work Area Vision System (WAVS)

Cameras on the machine provide views of the cutting edge, right side and rear. The system enhances safety and provides a new way to see the cutting edge during loading and to see to the rear of the machine when performing push-load or push-pull work with another scraper.

### **621H Wheel Tractor-Scraper Specifications**

## Tractor Engine – U.S. EPA Tier 4 Interim/EU Stage IIIB

Cat® C13 ACERT™	
304 kW	407 hp
1,700 rpm	
12.5 L	763 in <sup>3</sup>
130 mm	5.1 in
157 mm	6.2 in
	304 kW 1,700 rpm 12.5 L 130 mm

 Max. power advertised is the max. power available at max. power reference engine speed of 1,700 rpm, measured at the flywheel when the engine is equipped with air cleaner, alternator, and exhaust losses.

## Tractor Engine – Prior U.S. EPA Tier 3/EU Stage IIIA configuration\*

Tractor Engine	Cat® C13	Cat® C13 ACERT™	
Max. Power (All Gears) (ISO 14396)	304 kW	407 hp	
Max. Power Reference Engine Speed	1,700 rpm	l	
Displacement	12.5 L	763 in <sup>3</sup>	
Bore	130 mm	5.1 in	
Stroke	157 mm	6.2 in	

- Max. power advertised is the max. power available at max. power reference engine speed of 1,700 rpm, measured at the flywheel when the engine is equipped with air cleaner, alternator, and exhaust losses.
- \* For jurisdictions other than the U.S. and the European Union.

Scraper Bowl		
Heaped Capacity	18.4 m <sup>3</sup>	24 yd³
Rated Load	26 127 kg	57,600 lb
Struck Capacity	13 m <sup>3</sup>	17.1 yd <sup>3</sup>
Maximum Depth of Cut	315 mm	12.4 in
Width of Cut, Outside Router Bits	3136 mm	123.5 in
Maximum Ground Clearance at Cutting Edge	594 mm	23.4 in
Thickness of Cutting Edge	22 mm	0.9 in
Maximum Hydraulic Penetration Force	580 kN	130,390 lbf
Maximum Depth of Spread	540 mm	21.3 in
Maximum Apron Opening	1767 mm	69.6 in
Maximum Apron Closure Force	225 kN	50,580 lbf

Transmission		
1 Forward	5.0 km/h	3.1 mph
2 Forward	8.9 km/h	5.5 mph
3 Forward	12.1 km/h	7.5 mph
4 Forward	16.3 km/h	10.1 mph
5 Forward	21.9 km/h	13.6 mph
6 Forward	29.6 km/h	18.4 mph
7 Forward	39.9 km/h	24.8 mph
8 Forward	53.9 km/h	33.5 mph
Reverse	9.2 km/h	5.7 mph

Hydraulics		
Bowl Cylinder Bore	140 mm	5.5 in
Bowl Cylinder Stroke	845 mm	33.3 in
Apron Cylinder Bore	150 mm	5.9 in
Apron Cylinder Stroke	565 mm	22.2 in
Ejector Cylinder Bore	140 mm	5.5 in
Ejector Cylinder Stroke	1550 mm	61.0 in
Push/Pull Bail Cylinder Bore	90 mm	3.5 in
Push/Pull Bail Cylinder Stroke	415 mm	16.3 in
Steering Cylinder Bore	127 mm	5.0 in
Steering Cylinder Stroke	1128 mm	44.4 in
Cushion Hitch Cylinder Bore	140 mm	5.5 in
Cushion Hitch Cylinder Stroke	251 mm	9.9 in
Steering Circuit Flow	234 L/min	61.8 gal/min
Secondary Steering Circuit Flow	39.0 L/min	10.3 gal/min
Scraper Circuit Flow	250 L/min	66.0 gal/min
Cushion Hitch Circuit Flow	40.1 L/min	10.6 gal/min

Steering	
Steering Angle – Right	85°
Steering Angle –	82°
Left	

### **621H Wheel Tractor-Scraper Specifications**

Weights		
Machines meeting U.S EU Stage IIIB emiss		
Standard		
Shipping Weight – 10% fuel	35 507 kg	78,279 lb
Operating Weight – full fuel tanks	36 185 kg	79,774 lb
Loaded, based on a rated load	62 312 kg	137,374 lb
Push-Pull		
Shipping Weight – 10% fuel	36 782 kg	81,090 lb
Operating Weight – full fuel tanks	37 440 kg	82,541 lb
Loaded, based on a rated load	63 567 kg	141,141 lb
Machines achieving p EU Stage IIIA emiss Standard		A Tier 3/
Shipping Weight – 10% fuel	35 260 kg	77,735 lb
Operating Weight – full fuel tanks	35 938 kg	79,230 lb
Loaded, based on a rated load	62 065 kg	136,830 lb
Push-Pull		
Shipping Weight – 10% fuel	36 515 kg	80,502 lb
Operating Weight – full fuel tanks	37 193 kg	81,996 lb
Loaded, based on a rated load	63 320 kg	135,597 lb

Service Refill Ca	apacitie	s – Tractor
Engine Crankcase	33 L	8.75 gal
Transmission	70 L	18.5 gal
Differential	173 L	45.8 gal
Final Drive (per side)	19 L	5.0 gal
Cooling System	64 L	17.0 gal
Hydraulic Reservoir	83 L	22.0 gal
Windshield Washer Reservoir	5 L	1.3 gal

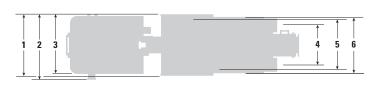
Service Refill Capacities – Scraper			
Non-Powered Wheel	4 L	1.1 gal	
Fuel Tank	763 L	201.6 gal	

#### **Standards**

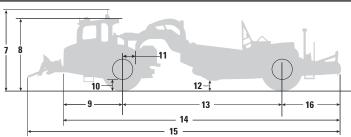
- Steering System meets ISO 5010:2007 for up to a maximum approved operating weight
- Brakes meet ISO 3450:1996 for up to a maximum approved operating weight
- Rollover Protective Structure (ROPS) is certified to a tractor only mass of 18 800 kg (41,447 lb) as tractor portion of tractorscrapers per Table 1 of ISO 3471:2008. This excludes scraper weight and payload.
- Falling Object Protective Structure (FOPS) meets ISO 3449:2005 Level II
- Seat Belts meet SAE J386 June 1985
- Forward and Reverse Alarms meet ISO 9533:1989
- The dynamic operator sound pressure level is 76 dB(A) when "ISO 6396:2008" is used to measure the value for an enclosed cab. The measurement was conducted at 100% of the maximum engine cooling fan speed. The sound level may vary at different engine cooling fan speeds. The cab was properly installed and maintained. The measurement was conducted with the cab doors and the cab windows closed. The cab was properly installed and maintained. Hearing protection may be needed when the machine is operated with an open operator station for extended periods or in a noisy environment. Hearing protection may be needed when the machine is operated with a cab that is not properly maintained or when the doors and windows are open for extended periods or in a noisy environment.
- The average exterior sound pressure level is 80 dB(A) when the "SAE J88 FEB06 Constant Speed Moving Test" procedure is used to measure the value for the standard machine. The measurement was conducted under the following conditions: distance of 15 m (49.2 ft) and "the machine moving forward in an intermediate gear ratio."
- The exterior sound power level is 113 dB(A) when the value is measured according to the static pressure test procedures and the conditions that are specified in "ISO 6393:2008."

### **Dimensions**

All dimensions are approximate.

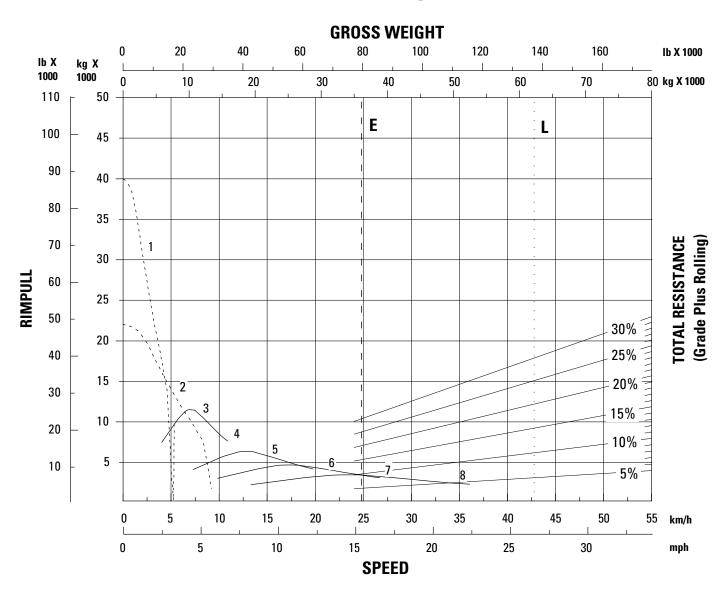


	mm	in
1 Width – overall machine	3565	140.4
2 Width – tractor (ladder down)	3688	145.2
3 Width – tractor	3381	133.1
4 Width – rear tire centers	2290	90.2
5 Width – inside bowl	3048	120.0
<b>6</b> Width – outside rear tires	3165	124.6
7 Height – overall shipping	4029	158.6
8 Height – top of cab	3612	142.2

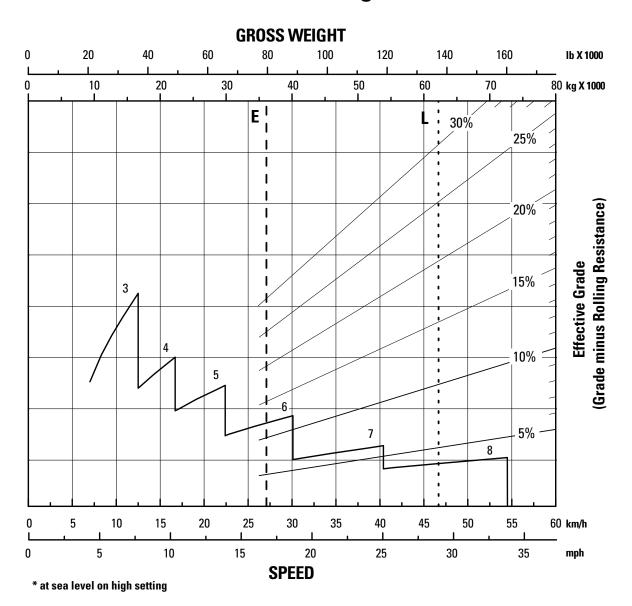


		mm	in
9	Front of tractor to front axle	3119	122.8
10	Ground clearance, tractor	557	21.9
11	Axle to vertical hitch pin	540	21.3
12	Height – scraper blade maximum	540	21.3
13	Wheelbase	7998	314.9
14	Length – overall machine (standard)	14 015	551.8
15	Length – maximum (push-pull)	15 575	613.2
16	Rear axle to rear of machine	2898	114.1

### **621H Rimpull**



### **621H Retarding\***



### **621H Standard Equipment**

Standard equipment may vary. Consult your Cat dealer for details.

POWER TRAIN

TRACTOR:

C13 ACERT engine with MEUI

Cat Engine Brake Electric start, 24 Volt

Air cleaner, dry type with precleaner

Fan, hydraulic

Diesel Particulate Filter (DPF) aftertreatment (for engine meeting U.S. EPA Tier 4 Interim/EU Stage IIIB emission standards)

Ground level engine shutdown Radiator, aluminum unit core

Guard, crankcase

Muffler (for engines achieving U.S. EPA Tier 3/EU Stage IIIA emission levels)

Starting aid, ether

Braking system:

Primary and Secondary, wet disc, hydraulic

Parking, hydraulically-released,

spring-applied

Throttle Lock

Transmission:

8-speed planetary powershift

ECPC Control APECS software

Programmable top gear selection

Transmission hold Differential lock Guard, power train

SCRAPER:

Braking system:

Primary and Secondary, wet disc, hydraulic

Parking, hydraulically-released, spring-applied

4-speed (torque converter drive) transmission, planetary powershift

ELECTRICAL

TRACTOR:

Alternator, 150 Amp

Batteries (4), 12 Volt, 1,000 CCA, maintenance free, high output

Electrical system, 24V

Lighting system:

Headlights, halogen

Turn signals with hazard function LED Floodlights, halogen (2), cutting edge (1), bowl (2), side vision (2)

Starting/charging receptacle

SCRAPER:

Alarm, backup Lighting system: Brake lights, LED

Turn signals with hazard function, LED

OPERATOR ENVIRONMENT

TRACTOR:

HVAC system, heat, AC, defrost Thermostat control of HVAC system

Coat hook

Lunchbox platform with holding strap

Diagnostic connection (2) 12V power ports (2) Differential lock (1) Dome courtesy light Horn, electric

T-Handle implement control

Mirror, rearview Radio ready, 12V

ROPS/FOPS cab, pressurized

Keypad switches

Safety tab rocker switches

Parking brake

Seat belt, static two-piece

Seat, air suspension, Comfort Series 3, rotates 30 degrees

Steering wheel, tilt, telescoping, padded Storage in dash if WAVS or Cat Grade

Control is not equipped

Windows, right side emergency egress

Windows, sliding

Windows, laminated, zipped in Windshield wipers, front and rear windows, includes washers

Door lock

Messenger Display - gauges,

warnings include: Coolant temp Engine oil temp Hydraulic oil temp

DPF temp Fuel level Park brake Implement lockout

Brake system

Regeneration required

Throttle lock System voltage Secondary steering Bail down

Bail down
Differential lock
Apron float
Transmission hold
Cushion hitch
High beam lights
Action lamp
Engine speed, rpm
Gear selection out
DPF fill levels

**FLUIDS** 

Extended Life Coolant to -37° C (-34° F)

OTHER STANDARD EQUIPMENT

TRACTOR:

Cushion hitch

Accumulators (cushion hitch) with Canadian Registration Number (CRN)

Fast oil change Fenders, non metallic

Heater, engine coolant 120V

Tow pin, front Vandalism locks

SCRAPER:

Quick drop bowl valve Vandalism locks Extended push block

### **621H Optional Equipment**

Optional equipment may vary. Consult your Cat dealer for details.

Push-pull arrangement Sequence Assist Load Assist Cat Grade Control Secondary Steering Fender extension, scraper Powered access ladder Cat Active Ride Management (ARM) seat Fast fuel fill HID Work lights Low ambient fluids –51° C (–61° F) Work Area Vision System (WAVS) – three cameras showing right side, cutting edge

and directly behind machine, display in cab

External steering lock Cab precleaner Cab rotating beacon Air horn

### **621H Wheel Tractor-Scraper**

For more complete information on Cat products, dealer services, and industry solutions, visit us on the web at **www.cat.com** 

© 2012 Caterpillar Inc. All rights reserved

Materials and specifications are subject to change without notice. Featured machines in photos may include additional equipment. See your Cat dealer for available options.

CAT, CATERPILLAR, SAFETY.CAT.COM, their respective logos, "Caterpillar Yellow" and the "Power Edge" trade dress, as well as corporate and product identity used herein, are trademarks of Caterpillar and may not be used without permission.

AEHQ6714 (03-2012)

